

DOPAK® Process Sampler Type S23

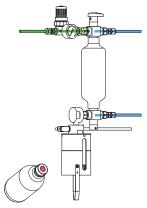
configuration with threaded connections (D1)



The ability to purge the sample point ensures optimal retrieval of a representative, contamination free sample. The S23 type sampler provides a system purge and needle purge in addition to a fixed sample volume.

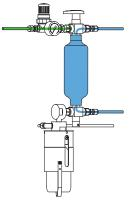
The unique design offers a one handle operation by multiple valves, allowing for sampling independent of the process conditions. These features provide sample accuracy and safety.

1 OPERATION/FUNCTION



0 - off

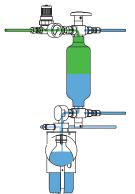
Provide a new septum on your sample bottle. Insert the bottle, with cap and septum into the sleeve until the septum is pierced by the needles. Put the bottle retaining clip in place.



1 - system purge

Turn the handle to the "bypass" position, allowing a continuous flow of liquid through the sampler to ensure representative sampling.

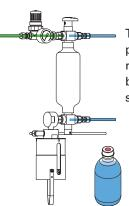
This position can be held for any required time.



2 - sample

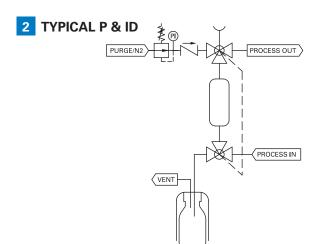
Turn the handle to the "sample" position, allowing the product to flow into the sample bottle. The fixed volume sample chamber determines the amount of sample. The inert gas will assist the sample to flow into the bottle and will purge the sampler.

This position can be held for any required time.



3 - off

Turn the handle to the "off" position. Remove the bottle retaining clip and pull the bottle out from the sleeve. The septum reseals automatically.





3 FEATURES/ADVANTAGES/PROPERTIES

Sampling independent of pro	ocess conditions
-----------------------------	------------------

☐ High pressure and vacuum applications

Representative sampling

Zero dead volume

Closed sampling

One handle operation

Fixed volume sampling

Purging of the sampler

4 BASIC SPECIFICATIONS

Material	SS316, SS316L.	. 9
Sleeve type	60cc sleeve with bottle retaining clip.	0
Needle assembly	Single piece VTO needle assembly with vent	
	to outlet connection 1/4" FNPT.	
	Process/vent needle ID: 1.35 mm.	
Sample chamber	50cc.	
Valve	Three-way ball valve type W83.	
	PTFE seats, Viton A O-rings.	
	Pressure range 103 bar @ 20°C (1500 psig @ 70°F).	Star Star Star Star Star Star Star Star
	Temperature range -17/+232°C (0/+450°F).	COLOR
Operation	Manual.	- and
Connections	1/4" FNPT, regulator, gauge and check valve included.	
Please note:	the above is a basic specification only. DOPAK® Samplers can be offered with a wide variety of options as mentioned below.	

5 OPTIONS

Spring return handle
Lockable handle

Mounting plate

Pipe stand

☐ Block valve☐ Flow meter

EnclosureSteam jacket

Sample cooler

Mounting bracket

Steam sterilizing capWelded connections

Continuous needle purge

Exotic materials

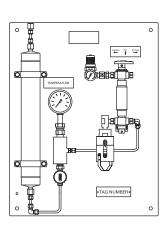
Larger/smaller sample size

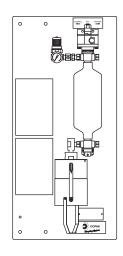
 \supset Third coupled valve

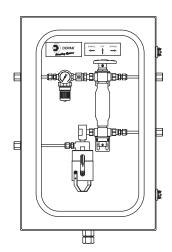
For more information please refer to our sheets:

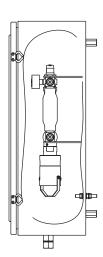
Options for DOPAK® process samplers, sampling into a bottle.

Components for DOPAK® process samplers.









Dopak Inc.

Houston, Texas 77041, USA Phone 713-460-8311 Fax 713-460-8578 E-mail info@dopak.com

Dovianus BV

Bergschenhoek, The Netherlands

Phone +31 10 524 20 00 Fax +31 10 456 67 74 E-mail info@dopak.nl

Your local representative: