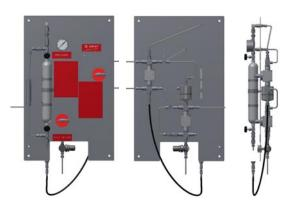


DOPAK® Process Sampler Type S32-LG

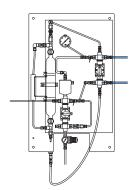
bypass purge cylinder configuration (F5)



The ability to purge the sample point ensures optimal retrieval of a representative, contamination free sample. The S32-LG type samplers provide a system purge in addition to sampling in a sample cylinder with predefined filling rate. The predefined filling rate is achieved by using an expansion chamber. This system is equipped with a purge facility to enable purging of the sample cylinder connections with an inert gas. The unique design offers a one-handle operation by multiple valves. These features provide sample accuracy and safety.

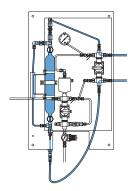
This sampler type is suitable for liquefied gases and liquids.

1 OPERATION/FUNCTION



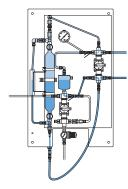
0 - off

Install the sample cylinder and connect the flexible hose to the bottom side of the sample cylinder. Open the needle valves of the sample cylinder.



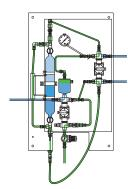
1 - system purge

Turn the handle to the "bypass" position, allowing the sample cylinder to be filled. To ensure a representative sample, this position can be held for any required time.



2 - expansion

Turn the handle to the "expansion" position. The internal connection between the sample cylinder and the expansion chamber has now been made. Maintain this position for any required time to enable the fluid to divide over the sample cylinder and expansion chamber. Close the two needle valves of the sample cylinder.

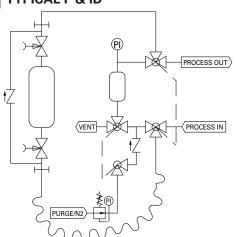


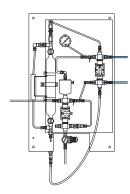
3 - vent/purge

Open the valve on the expansion chamber and the valve in the purge line. The expansion chamber and sample cylinder are being purged with an inert gas to the vent connection.

This position can be held for any required time.







4 - off

Turn the handle to the "off" position. Disconnect the flexible hose. Remove the sample cylinder and connect the flexible hose to the top quick connect coupling.



3 FEATURES/ADVANTAGES/PROPERTIES

Sampling in cylinder with predefined filling rate	Fixed volume sampling
Representative sampling	Purging of sampler
Zero dead volume	No direct connection between vent line
Closed sampling	and process lines
One handle operation of mutiple valves	Depressurising of quick connect couplings
	No outage tube needed

4 BASIC SPECIFICATIONS

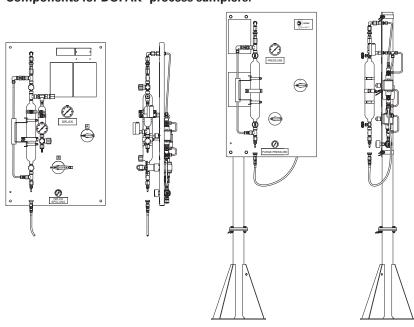
Material	SS316, SS316L.	· 154
CylinderType	500cc cylinder.	100
Expansion chamber	100cc (20% of sample volume).	Carried States
Valve	Three-way ball valve type W83. PTFE seats, Viton A O-rings. Pressure range 103 bar @ 20°C (1500 psig @ 70°F). Temperature range -17/+232°C (0/+450°F).	
Operation	Manual.	
Connections	1/4" FNPT. Regulator, pressure gauge and check valve included.	
Please note:	the above is a basic specification only. DOPAK® Samplers can be offered with a wide variety of options as mentioned below.	

5 OPTIONS

Spring return handle	Enclosure
□ Lockable handle	Sample cooler
□ Pipe stand	Exotic materials
□ Block valve	Larger/smaller sample size
Flow meter	

For more information please refer to our sheets:

Options for DOPAK® process sampler, sampling into a cylinder. Components for DOPAK® process samplers.



Dopak Inc.

Houston, Texas 77041, USA Phone 713-460-8311 Fax 713-460-8578 E-mail info@dopak.com

Dovianus BV

Bergschenhoek, The Netherlands
Phone +31 10 524 20 00
Fax +31 10 524 20 29
E-mail info@dopak.nl

Your local representative: